

American Honda Finance Corporation



2015 ACURA TLX

Investor Presentation September 2014



Caution with Respect to Forward-Looking Statements:

These slides may contain "forward-looking statements" within the meaning of the Private Securities Litigation Reform Act of 1995 that involve a number of risks and uncertainties. Certain such forward-looking statements can be identified by the use of forward-looking terminology such as "believes," "expects," "may," "will," "should," "seeks," "scheduled," or "anticipates" or similar expressions or the negative thereof or other variations thereof or comparable terminology, or by discussions of strategy, plans or intentions. Such forward-looking statements are necessarily dependent on assumptions, data, or methods that may be incorrect or imprecise and that may be incapable of being realized. Factors such as declines in the financial condition or performance of Honda or AHFC or the sales of Honda or Acura products, changes in general business and economic conditions, and fluctuations in interest rates and currency exchange rates, among others, could cause actual results and other matters to differ materially from those in such forward-looking statements.

Accounting Standards:

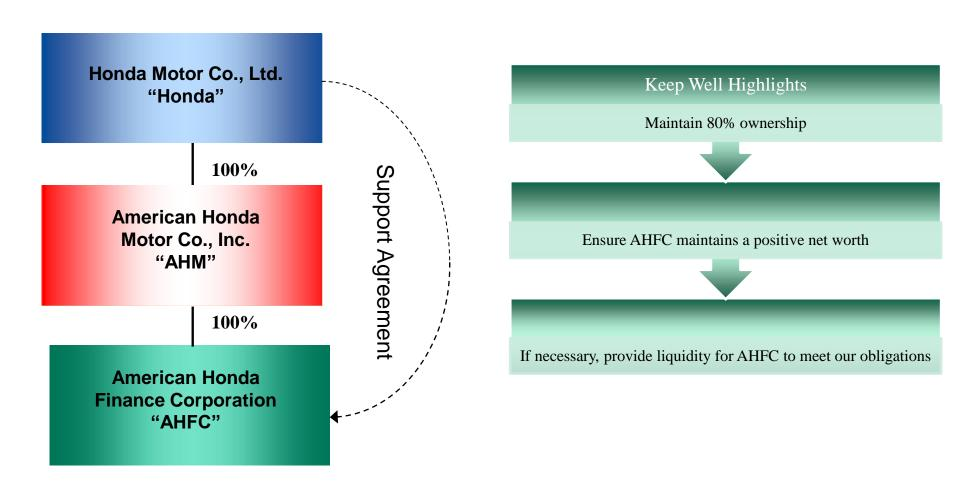
Our consolidated financial information is prepared in conformity with U.S. generally accepted accounting principles.

This information is presented as of September 18, 2014 and does not purport to be accurate as of any other date. We undertake no obligation to update this information.

This presentation does not constitute an offer to sell or a solicitation of an offer to purchase any securities. Any offer or sale of securities will be made only by means of an offering memorandum and related documents.



Honda Corporate Structure











AHFC Operations





Business Highlights

Total receivable increase 3.6 bil over prior year

Underwriting remains consistent

Premier customer service

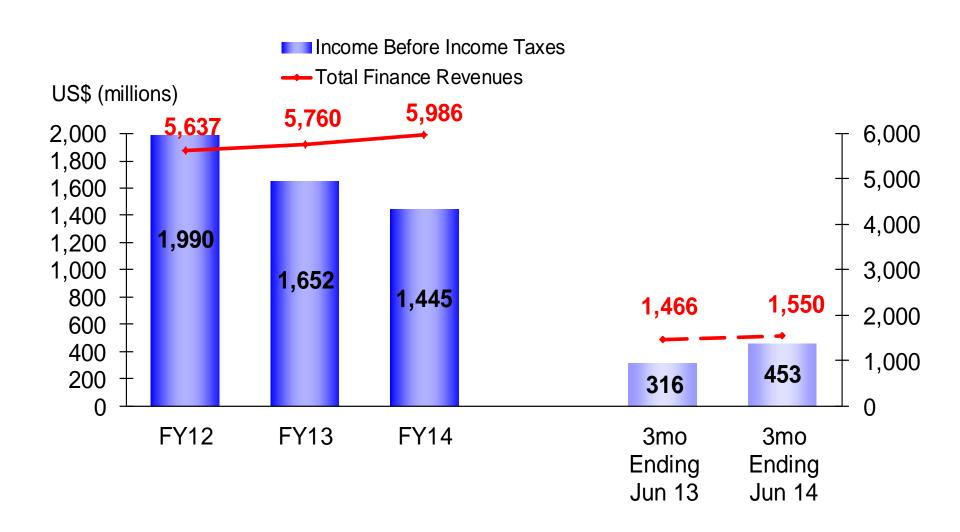
Low charge-offs continue

Strong residual values continue

Strong credit ratings



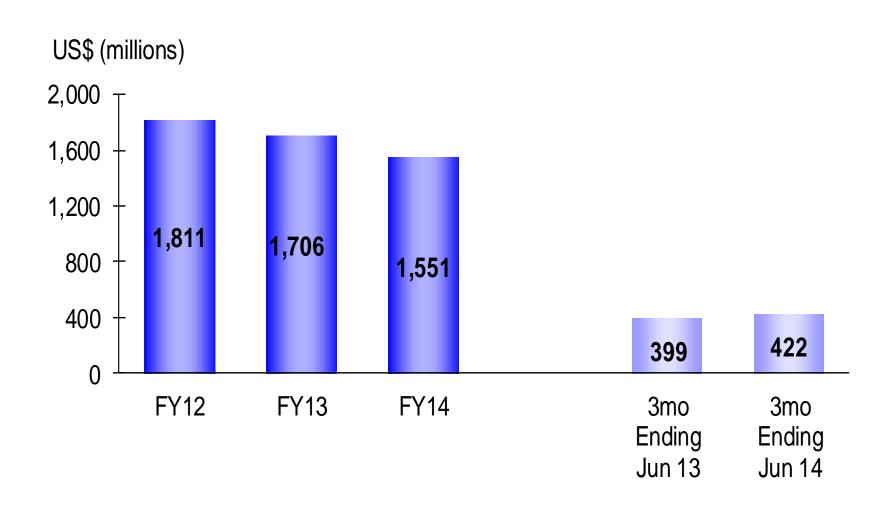
AHFC Income Before Income Taxes





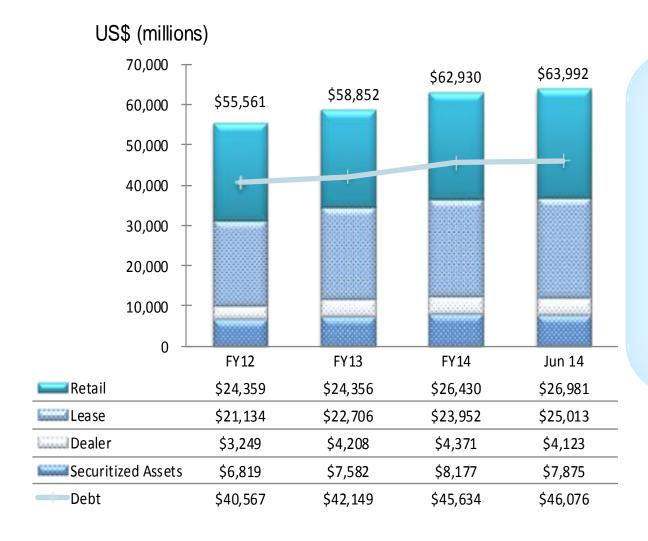
AHFC Income Before Income Taxes

Excludes valuation adjustments and reclassifications





AHFC Portfolio Mix



As of June 30, 2014:

Retail Loans are approx. 54% of outstanding receivables (including ABS assets)

Leases are 39% of outstanding receivables

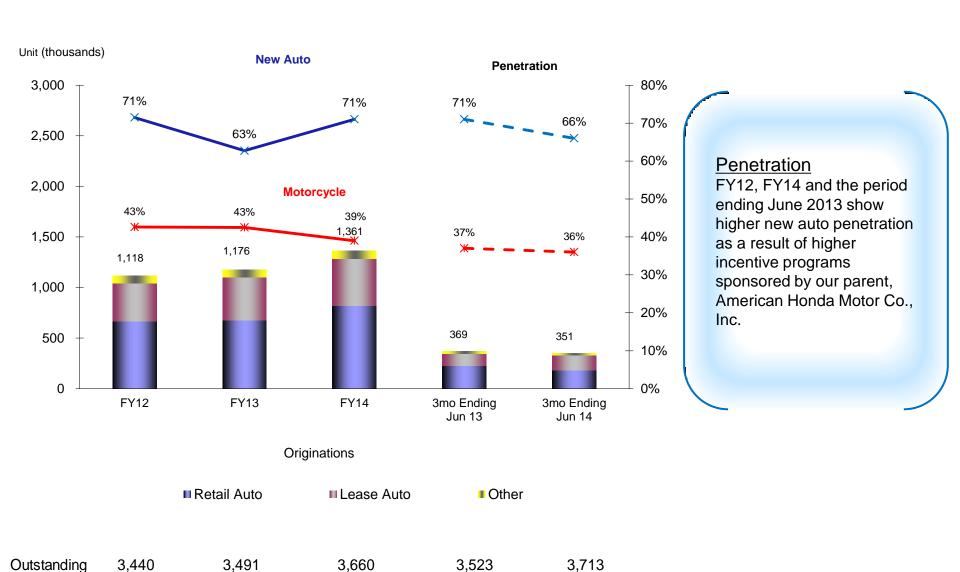
Securitized Assets are Retail Loans. We do not currently securitize other asset classes.

Dealer Loans
Flooring 30% of the Honda/Acura Auto dealers
Flooring 97% of the Honda
Motorcycle dealers

Lease includes both direct finance leases and operating leases. Retail excludes securitized assets



AHFC CFS Originations, Penetration & Outstanding





AHFC Performance Data

AHFC's underwriting standards are reflected in our low charge-off and delinquency numbers.

delinquency numbers.	Fiscal Year Ending			3 mo Ending	
	FY12	FY13	FY14	Jun 13	Jun 14
Delinquency (60 or more days) ^{(1),(3)}	0.10%	0.10%	0.10%	0.14%	0.13%
Allowance for Credit Losses (1),(3)	0.42%	0.23%	0.24%	0.24%	0.23%
Charge-Offs (Net of Recoveries) (2),(3),(4)	0.30%	0.28%	0.27%	0.18%	0.18%

(4) Percentages for the three months ended June 30, 2013 and 2014 have been annualized.

⁽¹⁾ Percentages based on ending receivable balances for respective periods.

⁽²⁾ Percentages based on average receivable balances for respective periods.

⁽³⁾ Ending and average receivable balances exclude the allowance for credit losses, write-down of lease residual values, unearned subvention income related to our incentive financing programs and deferred origination costs. Average receivable balances are calculated based on the average of each month's ending receivables balance for that fiscal period.



AHFC Funding Strategy

- > Conservative approach to markets
- > Access to various domestic and international markets
- Recognize windows of opportunity
- ➤ Maintain prudent maturity profile



AHFC's Inaugural SEC-registered Debt

Sept. 5 ,2013 Shelf Registration (S-3) Sept. 25, 2013 MTN Program Active Oct. 3, 2013 Inaugural Transaction

Inaugural transaction details

\$ 750 mil 3 year Floater \$1.0 bil 3 year Fixed \$1.0 bil 5 year Fixed American Honda Finance raised \$2.75bn by issuing three-year floaters, three-year fixed and five-year fixed that attracted an order book of slightly over \$9bn.

This was the first time the issuer was issuing in the SEC-registered format and investors charged into the different tranches even as the company tightened pricing from IPT levels. The three-year fixed tranche saw most of the demand, followed by the five-year fixed and three-year floater. IFR Markets Reuters



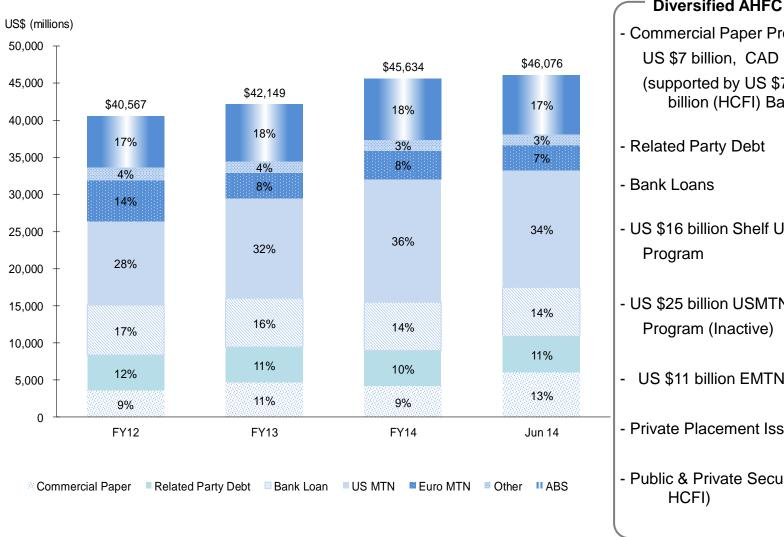
Investor Comments

- Appreciate transparency a public program offers
- SEC registration is helpful especially being index eligible
- Registered programs offer ability to allocate to many more of our funds
- Will buy bigger/larger orders of a transaction with registered programs

Source: Honda



AHFC Funding Flexibility



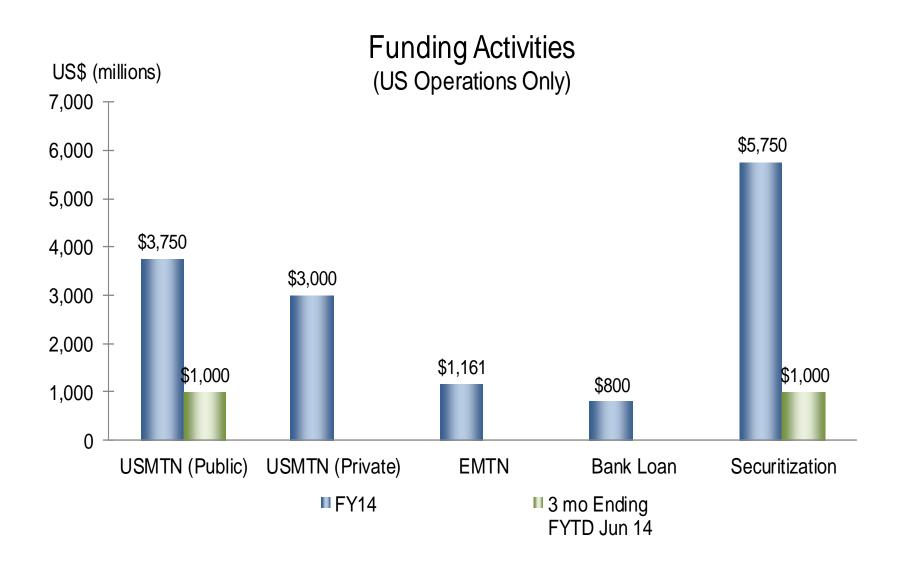
Diversified AHFC Funding Programs

- Commercial Paper Program US \$7 billion, CAD \$2 billion (HCFI) (supported by US \$7 billion and CAD \$1.6 billion (HCFI) Bank Credit Facilities)

- US \$16 billion Shelf USMTN Public
- US \$25 billion USMTN Private 144a
- US \$11 billion EMTN Program (Inactive)
- Private Placement Issuance (HCFI)
- Public & Private Securitization (AHFC &



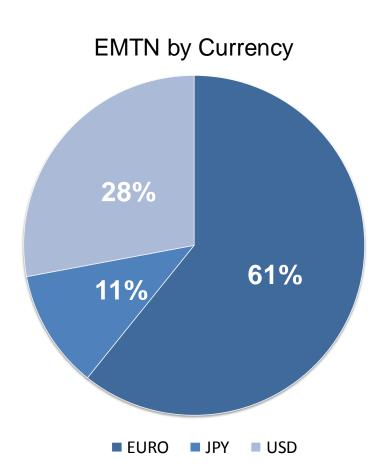
FY14 & FYTD15 Debt Issuance





Euro MTN by Currency

As of June 30, 2014

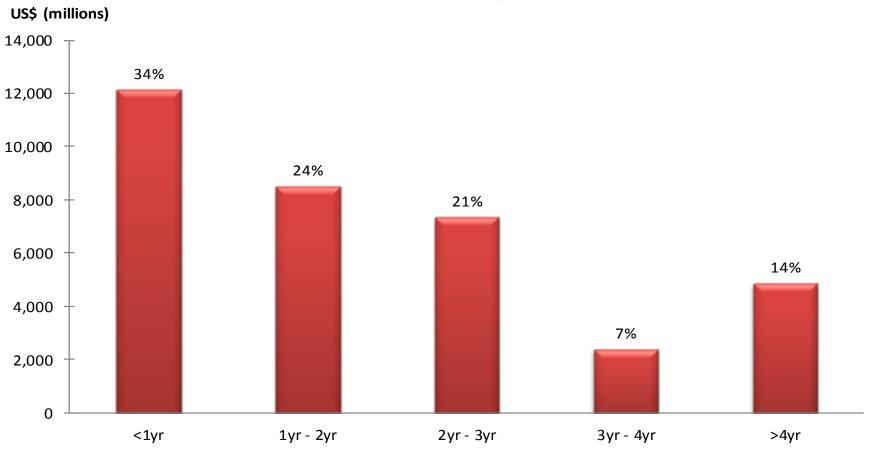


Excludes unamortized discount and fees



Term Debt Maturity Profile





Excludes Commercial Paper and Related Party Debt

Does not include unamortized discounts and fees

Foreign debt based on exchange rates as of June 30, 2014

Repayment schedule of secured debt reflects payment performance assumptions on underlying receivables





The Power of Dreams